SPM User

Navigation – Report Criteria

SPM Homepage Menu Admin Reports - EDA Kibana SPM User

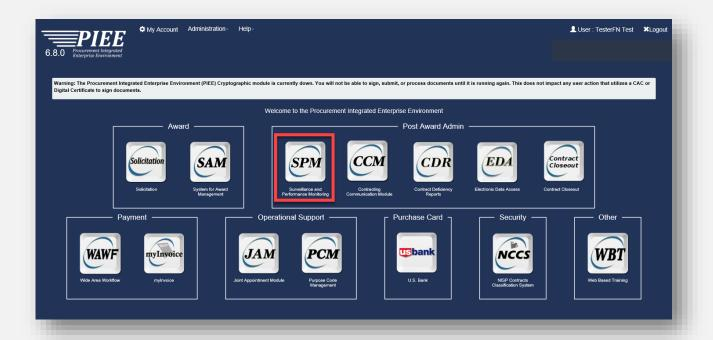
SPM Roles

Roles with Search Access to SPM User

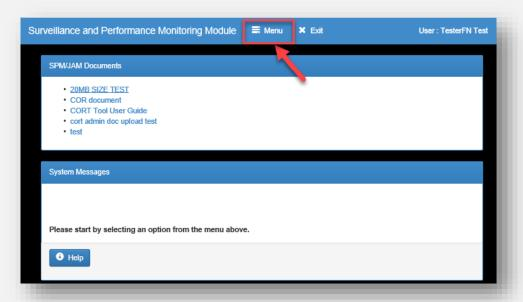
- Manager
- Contracting Officer
- Quality Assurance Point of Contact
- Administrator Department
- Administrator DPC

Navigation

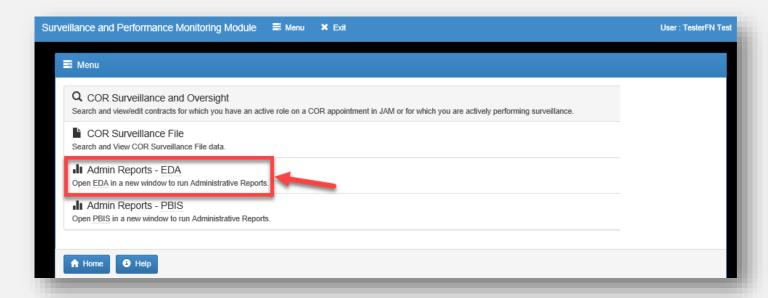
The user will log into PIEE and select the SPM icon



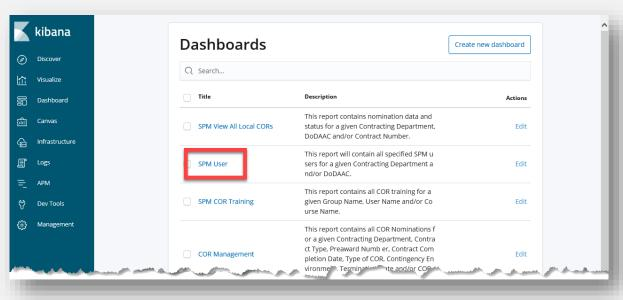
On the SPM Homepage select the Menu button



On the SPM Menu page select Admin Reports – EDA



Selecting the Admin Reports – EDA will send the user to the Kibana homepage. Once there, the user will select the SPM User.

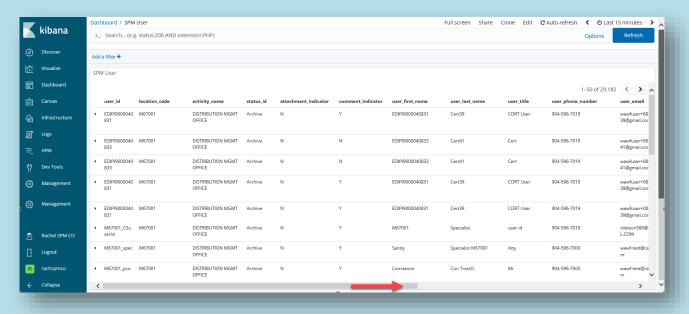


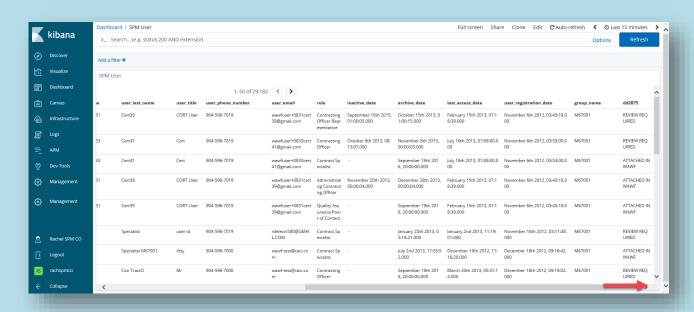
Sample Report Results

Once the SPM User Report is selected, the report will return the following values:

- User ID
- Location Code
- Activity Name
- Status ID
- Attachment Indicator
- Comment Indicator
- User First Name
- User Last Name
- User Title
- User Phone Number
- User Mail
- Role
- Inactive Date
- Archive Date
- Last Access Date
- User Registration Date
- Group Name
- DD2875

Sample Report:





Please refer to the Kibana Search Guide for additional information.